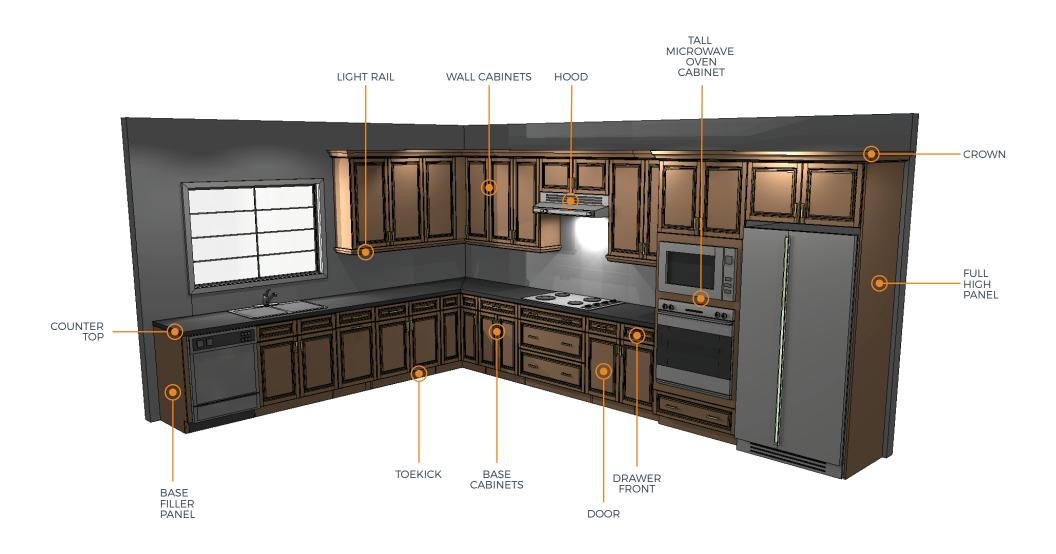


## **KNOW YOUR KITCHEN COMPONENTS**





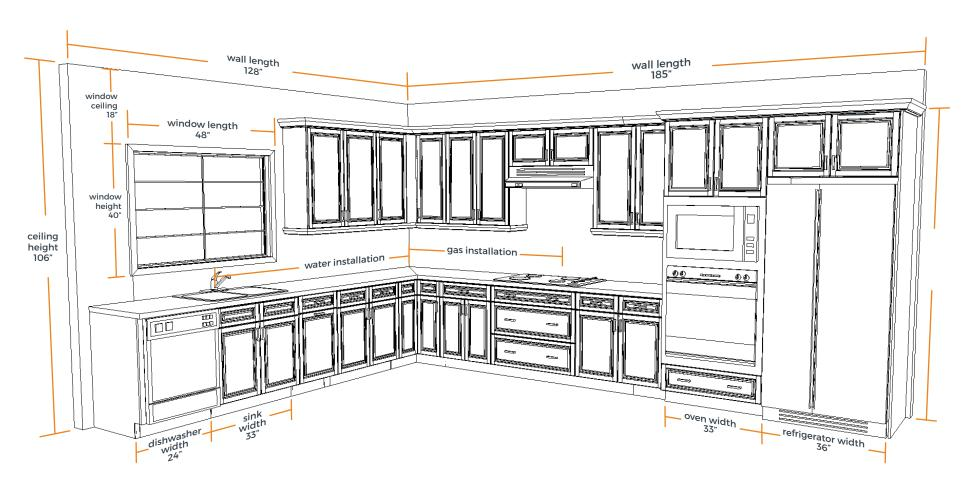
#### **IMPORTANT MEASURES**

OUR DESIRE IS TO CREATE A DESIGN FOR YOUR HOME THAT YOU WILL LOVE. IT IS IMPORTANT TO PROVIDE US WITH AS MUCH INFORMATION AS POSSIBLE SO WE CAN CREATE AN ACCURATE DESIGN FOR YOU, IN A TIMELY MANNER.

WHEN COLLECTING THE INFORMATION FOR YOUR HOME SPACE PLEASE INCLUDE AS MANY OF THE FOLLOWING AS YOU CAN:

MEASUREMENTS OR MODEL NUMBERS AND LOCATIONS FOR ANY APPLIANCES AND SINKS, MEASUREMENTS OF WALLS (BOTH LENGTH AND HEIGHT), AND THE MEASUREMENTS AND LOCATIONS OF DOORS, WINDOWS, AND ANY OTHER OPENINGS (PLEASE TAKE MEASUREMENTS OF CASING SIZES, HEIGHTS OFF THE FLOOR AND DOWN FROM THE CEILING).

THE MEASUREMENTS IN THIS DRAWING ARE REPRESENTATIVE AND ARE FOR DEMONSTRATIVE PURPOSES ONLY.





# **PLANNING GUIDE**

CONTACT INFO	RMATION				
Project Name Client Name Sales person Contact Phone Address			Proposal # Project # (if apply)		
Lead - time (requests subs New full design will be re Revisions will be returned Product Reviews will be r * Requests containing cus	mitted with complete and ac turned within 4 bussines day I within 2 business days or le eturned within 2 days busine tom quoted items or with m	ecurate information): is or less. ss. sss. sess days or less. ultiple areas may extend lead	(Reference Original # MD	) )	Product Review
AREA DESCRIP		□ OMEGA  ROOM	ROOM	_	ROOM
ROOM (Kitchen, bat					
DOOR STYLE					
WOOD SPECIE					
FINISH					
OUTSIDE PROFILE					
LIST REQUESTED U	PGRADES:				
BOX CONSTRUCTION					
DRAWER BOX					
GLIDES					
ROOM & APPLIA	NCE INFORMAT	ION			
					appliance install
CEILING HEIGHT	refrigerator	BRAND/MOI	DEL# SIZE (W/H/D)	PANELS (Y/N)	method
	range				
	range hood				
WALL CABINET HEIGHT	cooktop				
	single oven				
SOFIT/OPEN HEIGHT	double oven				
	microwave				
	over the range mic	ro			
CROWN MOULDING	dishwasher				
	sink style				
	trash compactor				
LIGHT RAIL MOULDING	wine cooler				
	warming drawer television				
	Leievision				


<sup>\*\*</sup> IF APPLIANCE SPEC'S NOT PROVIDED, THE DESING WILL UTILIZE BASIC APPLIANCE STANDARDS



### **KITCHEN LAYOUT GRID**

#### CONTACT INFORMATION

Write clearly: please draw a layout of the kitchen, including dimensions of applianses, all walls, doors, windows and other openings including casing sizes and heights of windows off the floor and down from the ceiling. (Please record dimensions in INCHES.) You, as the dealer, are responsible for accuracy of this design. The more accurate and detailed information you provide to us, the more likely to receive an accurate design in a timely manner.





### KITCHEN LAYOUT GRID

#### **CONTACT INFORMATION**

Write clearly: please draw a layout of the kitchen, including dimensions of applianses, all walls, doors, windows and other openings including casing sizes and heights of windows off the floor and down from the ceiling. (Please record dimensions in INCHES.) You, as the dealer, are responsible for accuracy of this design. The more accurate and detailed information you provide to us, the more likely to receive an accurate design in a timely manner.

